
New to 2020, AHP has updated their benchmarking platform!

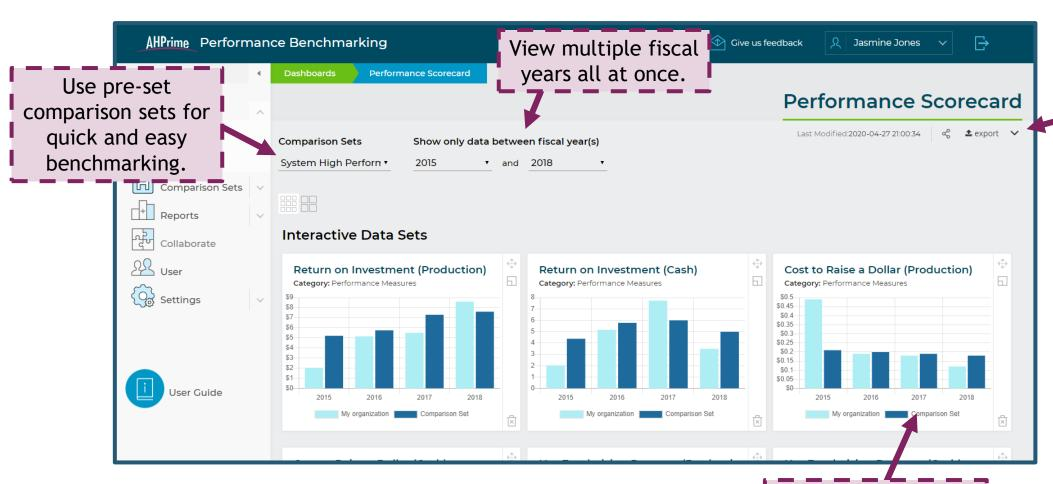


In the new platform, you will have access to:

- 9 performance metrics (including ROI, Cost to Raise a Dollar, Net Fundraising Revenue, Total Fundraising Expenses, and Total Endowment.
- A group of pre-set comparison sets of other participants' data, including our 2020 High Performers
- New functionalities for simpler comparisons.



What has changed?



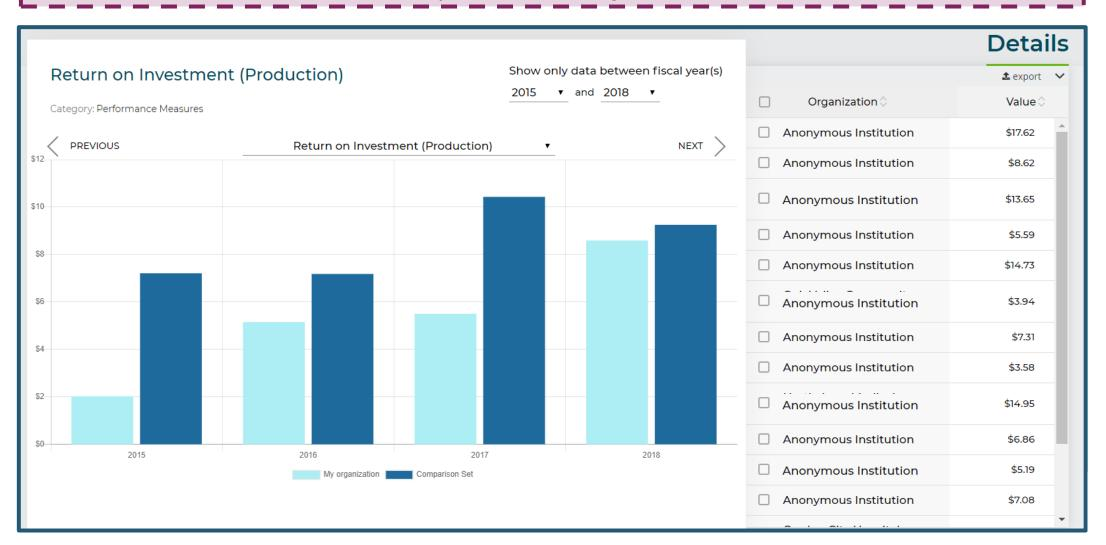
Export your
scorecard
into a CSV,
PDF, or
PowerPoint
presentation.

Bar charts to easily visualize your data.



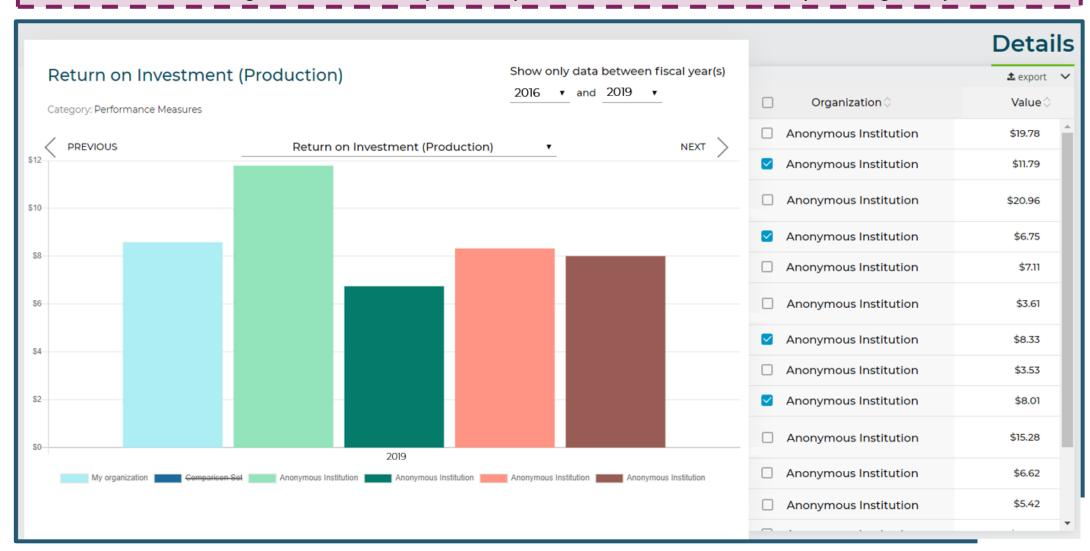
What has changed?

Expand each metric in your scorecard and view your data next to your comparison set with anonymized data points for each organization.



What has changed?

Select individual organizations within your comparison set to view their data points against your own.



Did you know...?

You can access every metric with the Report on Giving survey with numerous filters to create your own comparison sets! Upgrade your membership with **AHPrime** and receive full benchmarking platform access along with new membership benefits, including:

- All-in roster access
- Access to best practices research
- Inclusion in the AHPrime Leadership Roundtables
- A presentation from the AHP Speakers Bureau.

Learn more about our benefits and schedule time to preview the full benchmarking platform by reaching out to Maddy Morris at maddy@ahp.org.

<u>about</u> AHPrime

Watch our 1minute tour Schedule a preview of the platform



Email us at <u>benchmarking@ahp.org</u> for any questions about the 2020 Report on Giving!

